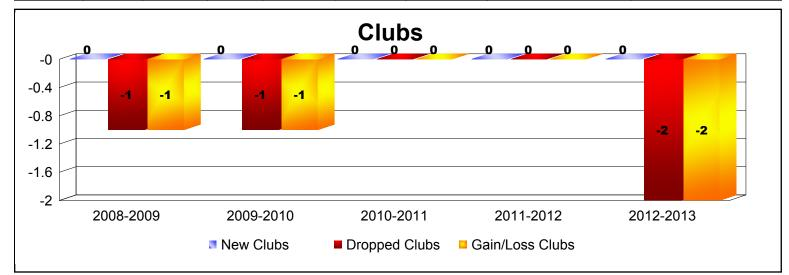
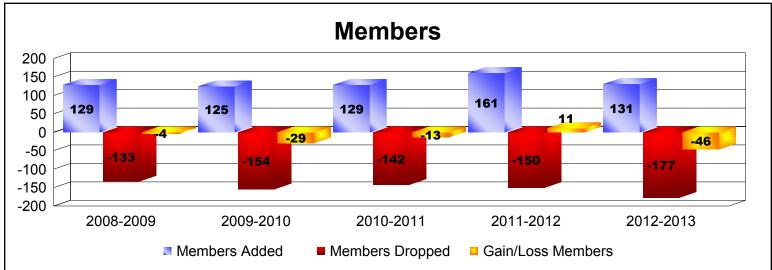
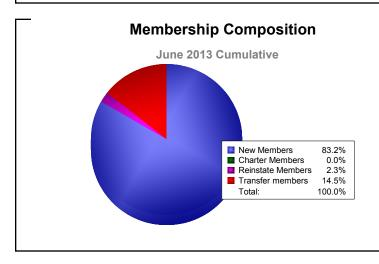
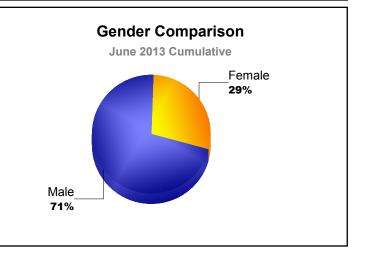
District 105 D ENGLAND

Year	New Clubs	Dropped Clubs	Gain/ Loss Clubs	New Members	Charter Members	Reinstate Members	Transfer Members	Total Member Added	Total Members Dropped	Gain/ Loss Members
2008-2009	0	-1	-1	110	0	5	14	129	-133	-4
2009-2010	0	-1	-1	108	0	6	11	125	-154	-29
2010-2011	0	0	0	104	0	14	11	129	-142	-13
2011-2012	0	0	0	131	0	13	17	161	-150	11
2012-2013	0	-2	-2	109	0	3	19	131	-177	-46
Average	0	-1	-1	112	0	8	14	135	-151	-16









District 105 D CHANNEL ISLE

